M148 48 x 36 Acrylic Alcove One-Piece Shower

Model number:

103675-000-001-000

Dimensions: 48" x 36" x 90" Installation: Alcove Material: Acrylic



Standard Features:

- Left-, Right- and no-seat options
- · Comfort height foot ledge
- Large shelving
- Center drain
- Roof cap
- 6 in. threshold

Product characteristics:

- Made in North America
- · Cast Acrylic
- One-Piece Unit

Standard Colors:

White (001)

Certifications

MAAX products adhere to one or more of the following certifications:





Recommended products (Visit our website for a complete list of our recommended products)

No	Description
□ 135280	Decor Plus 42-44 x 66 in. Sliding Shower Door for Alcove Installation
□ 137504	Edge Duo 42 x 75 in. 8 mm Pivot Shower Shield
□ 138294	Triple Plus 40 ½-42 ½ x 66 in Sliding Shower Door for Alcove Installation



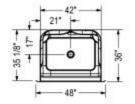
M148 48 x 36 Acrylic Alcove One-Piece Shower

Model number:

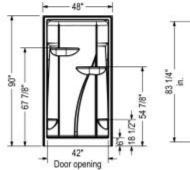
103675-000-001-000

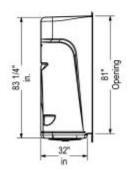
Dimensions: 48" x 36" x 90" Installation: Alcove Material: Acrylic

STANDARD









Dimensions

48 x 36 x 90 ln. (1219 x 914 x 2286 mm)

Weight

166 lbs - 75 1/4 kg

Shape

Rectangular

Pieces

1

Drain location:

No seat, center drain

Left seat, center drain

Right seat, center drain

All dimensions are approximate. Structure measurements must be verified against the unit to ensure proper fit.

Project:		
Contractor:		
Representative:		
Date:		
Tel:		
Notes:		

